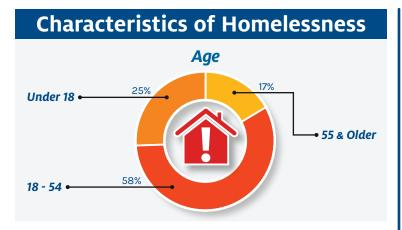
2023 PIT COUNT BALANCE OF STATE

Total Homeless People Counted (all counties except Ada)

<u>1,611</u>

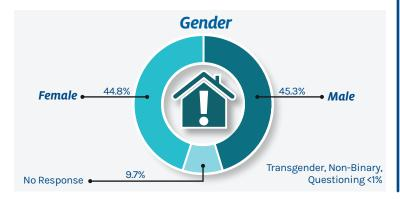
The Point-in-Time (PIT) count takes a snapshot of the number of those experiencing homelessness in sheltered and unsheltered environments. This annual count occurs on one night in January and can fluctuate from year to year based on several factors, including count locations, weather, and the number of volunteers surveying. Data gathered from the PIT count is best used to identify trends over time.



Subpopulations (Adults Only)

FLEEING DOMESTIC VIOLENCE

159 (13%) VETERANS 73 (6%) SUBSTANCE ABUSE 179 (15%) SERIOUS MENTAL ILLNESS 149 (12%) 0 50 100 150 200 250 300	TEEEIITO	DOMESTIC					
73 (6%) 73 (6%) SUBSTANCE ABUSE 179 (15%) SERIOUS MENTAL ILLNESS 149 (12%)				159 (13%)			
SUBSTANCE ABUSE	VETERAI	VS					
179 (15%) SERIOUS MENTAL ILLNESS 149 (12%)	73 (69	%)					
SERIOUS MENTAL ILLNESS 149 (12%)	SUBSTAI	NCE ABUSE					
149 (12%)				179 (15%			
	SERIOUS	MENTAL ILLI	VESS				
D 50 100 150 200 250 300			149	(12%)			
0 50 100 150 200 250 300							
	C	50	100	150	200	250	300





* Due to the Covid-19 pandemic there are parts of the state where the count was not performed or was limited in scope.

Top 3 Reasons for Homelessness

- 1. Unable to find Affordable Housing
- 2. Unemployment
- 3. Evicted, unable to pay rent


Episodes of Homelessness*

First - Time	29%
2 - 3 Times	23%
4+ Times	25%
No Response	23%

★ Unsheltered individuals only

Idaho's 20th annual Point-in-Time (PIT) count was conducted the night of January 25, 2023. The PIT counts for regions 1-6 (all counties except Ada) were conducted by Balance of State Continuum of Care (CoC) and coordinated by Idaho Housing and Finance Association (IHFA). The PIT count for region 7 was conducted and coordinated by Boise City Ada County CoC. HUD's definition of homelessness for the PIT count does not include persons who may be staying with friends or relatives, in a hotel/motel, in a treatment facility, in jail or permanent housing projects for formerly homeless persons.

Additional PIT count information can be found at *idahohousing.com/homelessness-services-programs/hmis/*.



* Due to the Covid-19 pandemic there are parts of the state where the count was not performed or was limited in scope.